


GRAPHITE GRADES FOR ELECTRICAL DISCHARGE MACHINING (EDM)



+

It's all about the right balance

With its leading experience in EDM, Mersen has developed a complete range of graphite grades aiming to answer to the widest range of electrode designs and workpiece materials.

The selection of the right graphite grades will depend on numerous factors. Mersen's expertise will guide you to the proper conclusion. There are 4 key factors that will largely impact your selection.



WEAR RESISTANCE



METAL REMOVAL RATE

Or how long will the electrode be able to maintain the level of details during the spark erosion process?

A good Wear Resistance control of your graphite electrode means fewer electrodes to do the same job, less time and decreased manufacturing cost.

Low graphite wear will determine the accuracy of the work. The material loss is more significant with coarse grain graphites since the amount of wear will be greater than with fine grain graphite at the same operating parameters.

Or how fast will the graphite electrode remove material during the spark erosion process?

Typically the larger the grain of the electrode graphite, the higher the Metal Removal Rate.

Typically, with each spark, a fine grain graphite grade will remove less metal on the work piece than a coarse grain graphite but will have a smoother surface finish.

RAPHITE S COPPER

Easy to machine

it is much easier to fabricate an electrode out of graphite than copper

5 times lighter

graphite has a low density so electrodes weigh less. This is a critical factor as electrodes become larger

Greater geometrical stability

due to its low Coefficient of Thermal Expansion graphite will not expand as much as copper, allowing it to maintain its critical dimensions

Metal Removal Rate is doubled

graphite has a metal removal rate 2 times higher than copper with lower electrode wear

Much less Wear

graphite does not melt but sublimes at 3,400° C, providing much greater wear resistance than the low melting point of copper

DISCOVER OUR SOLUTIONS



SURFACE FINISH

Or how smooth should your workpiece surface be?

Fine grain graphite grades will be the preferred choice to erode very fine and smooth surfaces up to 0,4 Ra(μ m). The greatest advantages are when complicated cavities are involved. Such cavities are difficult, time consuming and therefore expensive to polish manually.

When a very high quality finish is needed, the operator follows a high-speed roughing cut with one or more finishing – skimming, to use EDM terminology – cuts. By taking multiple skimming passes, EDM finish quality can become almost mirror-like.



MACHINABILITY

Or how easy the material can be machined into fine details with good finish?

Graphite grades are not equal when it comes to machining them into electrodes. Ultra-fine particle sizes are key to achieve a perfect accuracy of the electrode. Time to produce an electrode is highly related to:

- > the grain size of the grade
- > its strength along with the complexity of the electrode to be machined.

UNIVERSAL FINE GRAIN GRADE For high metal removal rate with excellent performance ratio Ellor®+18 YOUR BENEFITS: Ellor®+20 • Production cycles shortened with high removal rate capacities Excellent machinability Best choice for medium surface • Ellor® +18 recommended for die casting molds in aluminium **WEAR** RESISTANCE **METAL REMOVAL RATE SURFACE** FINISH **3**/5 MACHINABILITY





UNIVERSAL SUPERFINE GRAIN GRADE

multi-skilled, multi-talented. You will love it.

Ellor®+25

YOUR BENEFITS:

- Good removal rate capabilities
- Superior strength and wear resistance characteristics for longer life time
- Easy to machine
- Excellent surface finish up to 1,6 Ra(µm)





	GRAIN SIZE		HARDNESS SHORE	HARDNESS ROCKWELL	DENSITY		FLEXURAL STRENGTH		ELECTRICAL RESISTIVITY	
	μm	inch			g/cm ³	lbs/ft ³	MPa	psi	µohm.cm	ohm.inch
Ellor®+25	9	0.0004	65	80 H	1,83	114	55	8,000	1220	0.00048

 $ELLOR^{\scriptsize @} + 25 \ also \ exists \ in \ copper \ impregnated \ graphite \ grade \\ for \ a \ higher \ electrical \ conductivity \ and \ improved \ performance$

Ellor®+30
Ellor®+40
Ellor®+50



EXCEPTIONAL SUPERFINE GRAIN GRADES

for outstanding performances

YOUR BENEFITS:

- Exceptional surface finish up to 0,56 Ra(µm)
- Outstanding strength and wear resistance to keep a high performance even with intricate designs
- Excellent Metal Removal Rate (MRR)
- Preferred grades from mobile phone manufacturers

WEAR RESISTANCE

4,7/5

METAL REMOVAL RATE

4,5/5

SURFACE FINISH

4,7/5

MACHINABILITY

4/5



Ellor®+DS4

THE PREMIUM ULTRAFINE GRAIN GRAPHITE

The star....call it Dark Star

YOUR BENEFITS:

- Exceptional surface finish up to 0,40 Ra(µm)
- Outstanding strength and wear resistance to keep a high performance even with intricate designs

WEAR RESISTANCE


5/5

METAL REMOVAL RATE

4,5/5

SURFACE FINISH

5/5



	GRAIN Size		HARDNESS SHORE	HARDNESS ROCKWELL	DENSITY		FLEXURAL STRENGTH		ELECTRICAL RESISTIVITY	
	μm	inch			g/cm ³	lbs/ft ³	MPa	psi	µohm.cm	ohm.inch
Ellor®+DS4	4	0.0002	72	95 H	1,88	117	90	13,000	1270	0.00050
Ellor®+ DS4C	4	<0.0002	75	110 H	3,00	187	131	19,000	381	0.00015

A COMPLETE OFFERING OF EDM GRADES TO COVER ALL YOUR NEEDS

	AVERAGE			DENSITY		HARDNESS		XURAL	ELECTRICAL		MAXIMUM	
	GR . μm	AIN SIZE inch	g/cm ³	lbs/ft ³	ROCKWELL	SHORE	STF MPa	rENGTH psi		SISTIVITY n ohm.inch	BLOCK SI mm	ZES inch
Ellor°+ 18	12	0.0005	1,78	111	98 L	62	45	6,500	1370	0.00054	305x610x2030	12x24x80
Ellor°+20	11	0.0005	1,81	112	72 L	65	52	7,500	1240	0.00049	305x610x2030	12x24x80
Ellor°+25	9	0.0004	1,83	114	80 H	65	55	8,000	1220	0.00048	305x610x2030	12x24x80
Ellor°+30	8	0.0003	1,84	115	90 H	<80	65	9,400	1220	0.00048	305x610x1830	12x24x72
Ellor°+40	7	0.0003	1,78	111	75 H	60	60	8,700	1270	0.00050	305x610x915	12x24x36
Ellor°+ 50	5	0.0002	1,86	116	95 H	80	76	11,000	1370	0.00054	305x610x915	12x12x36
Ellor°+ DS4	4	<0.0002	1,88	117	95 H	72	90	13,000	1270	0.00050	305x610x102	4x12x24
Ellor°+ DS4C	4	<0.0002	3,00	187	110 H	75	131	19,000	381	0.00015	305x203x51	2x8x12

RECOMMENDED

GRADES

SUITABLE
APPLICABLE

		GRADE	GRADE	GRADE	GRADE	GRADE	GRADE	GRADE
		Ellor°+18	Ellor°+ 20	Ellor°+25	Ellor°+30	Ellor°+40	Ellor°+ 50	Ellor°+ DS4
SZ	WIRE EDM			•	•	•	•	
OPERATIONS	DEEP HOLES			•	•	•	•	•
OPEI	FINES RIBS			•	•	•	•	•
BE	STEEL							
L TO E	REFRACTORY STEEL	•		•	•	•	•	•
MATERIAL TO E MACHINED	TITANIUM, MOLYBDE- NUM, COOPER			•	•	•	•	•
Σ	TUNGSTEN, CARBIDE				•	•	•	•

SURFACE FINISH ACHIEVABLE ON STEEL WITH ELLOR® GRAPHITE




READY TO CLAMP ELECTRODES





SQUARE BAR, ROUND BARS AND FOIL SHEETS





Data herein contained are provided for general information purpose only and are not binding. Mersen shall have no liability whatsoever with respect to information contained herein. Duplication, reproduction or translation of any information contained herein, in whole or in part, is strictly prohibited without prior written consent of Mersen. Our materials are in conformity with the RoHS-Directive (Restriction of the use of certain Hazardous Substances in electrical and electronic equipment). Besides Mersen guarantees the application of the European Community REACH-Regulation (Registration, Evaluation, Authorisation and Restriction of Chemical substances) to all its plants located in Europe.

OUR RECOMMENDATIONS TO GET THE MOST OF ELLOR® ELECTRODES

Good EDM results require not only the proper selection of EDM material, but also proper machine settings, such as peak current, on time, off time, gap size, electrode polarity and most importantly the flushing conditions.

TIPS FOR ERODING WITH GRAPHITE ELECTRODES

ROUGHING

• High discharge current causes high erosion and a rough surface

SIZING

• Low discharge current causes a low removal and a fine surface

SURFACE ROUGHNESS

- High discharge current causes high erosion and a rough surface
- Low discharge current causes a low removal and a fine surface
- Surfaces up to VDI 12 are possible, if given the right selection of graphite

CONTOUR AND DIMENSIONAL ACCURACY

- Is always given due to the low thermal expansion of graphite
- Graphite is thermally stable and distortion-free

TIME SAVING

• Through linking multiple electrodes

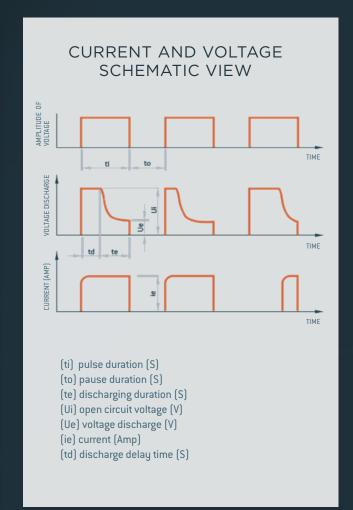
AVOID ARCING

- Improve pulse duration
- Lower downtime
- Increase set point
- Improve flushing conditions

ELECTRODE WEAR

• Decreases with increasing pulse duration and decreasing pulse break

EDM DIE SINKING PROCESS



MACHINING RECOMMENDATION

MACHINING		SPEED m/min	ADVANCE mm per revolution	DEPTH OF CUTTING in mm
	ROUGHING	800-1000	0,1-0,8	
MILLING	FINISH	1000	<0,09	
	ROUGHING	100-250	0,3-0,45	5–19
TURNING	FINISH	250-450	0,06-0,15	0,1-0,5
RECTIFICATION		100-2300	150-800	<3
SAWING		300-500	300–400	





GLOBAL EXPERT IN ELECTRICAL POWER AND ADVANCED MATERIALS

AMERICAS

MERSEN USA St Marys (PA), Bay City (MI), Greenville (MI), Columbia (TN)

MERSEN MEXICO Monterrey

MERSEN ARGENTINA **Buenos Aires**

> MERSEN CHILE Santiago

MERSEN COLOMBIA Bogota

MERSEN BRAZIL Sao Paulo

EUROPE & AFRICA

MERSEN BENELUX Schiedam

MERSEN GERMANY Suhl & Munich

MERSEN FRANCE Gennevilliers & Bazet

MERSEN IBERICA Barcelona

MERSEN TURKEY Gebze

MERSEN ITALY Milan & Malonno

MERSEN NORDIC Kista

MERSEN UK Teesside & Holytown

MERSEN SOUTH AFRICA Johannesburg

ASIA & OCEANIA

MERSEN CHINA Chongqing, Kunshan & Yantai

MERSEN INDIA Bangalore & Pune

MERSEN JAPAN Tokyo

MERSEN SOUTH KOREA Seoul

> MERSEN OCEANIA Fairfield Victoria

MERSEN TAÏWAN Taipei







